### COMMUNITY DEVELOPMENT FINANCIAL INSTITUTIONS FUND

www.cdfifund.gov



# CDFI Fund Title VI Compliance Worksheet Training Manual

July 13, 2023

## 

Figure 1: Organization Detail Page	4
Figure 2: Title VI Compliance Worksheet	5
Figure 3: Title VI Compliance Worksheet Detail Error Message, Example 1	6
Figure 4: Title VI Compliance Worksheet Detail Error Message, Example 2	6
Figure 5: Title VI Compliance Worksheet Submission Detail	7

#### 1 Introduction

Award applicants must be compliant with federal civil rights requirements in order to be eligible to receive federal financial assistance awards from the CDFI Fund. This requirement applies to award applicants, as well as their prospective subrecipients that are not direct beneficiaries of federal financial assistance (e.g., Depository Institutions Holding Company and their Subsidiary Depository Institutions).

As a recipient or potential recipient of federal financial assistance, organizations are prohibited from discriminating against program participants because of their race, color, national origin, disability, and age. If the assistance provided by the CDFI Fund is to conduct an educational program, award recipients are also prohibited from discriminating against program participants because of their sex.

The CDFI Fund requests all award applicants complete a Title VI Compliance Worksheet (Worksheet) once annually with their application(s). The CDFI Fund will utilize the Worksheet to determine whether award applicants to the CDFI Fund are compliant with federal civil rights requirements. If an organization applies to multiple programs during the calendar year, they only need to submit one Worksheet annually.

The Worksheet is an online form submitted through the CDFI Fund's Awards Management Information System (AMIS). Completion of the Worksheet is requested for the Bank Enterprise Award Program, Capital Magnet Fund, CDFI Program, Native American CDFI Assistance Program, and the Small Dollar Loan Program, and future financial assistance programs yet to be determined. The Title VI Worksheet is not required for the New Markets Tax Credit Program or the CDFI Bond Guarantee Program. The Title VI Compliance Worksheet and program award terms and conditions do not impose antidiscrimination requirements on Tribal governments beyond what would otherwise apply under federal law.

#### About Treasury and Title VI

Title VI of the Civil Rights Act prohibits discrimination on the grounds of race, color, or national origin in programs or activities receiving federal financial assistance. The U.S. Department of the Treasury implements Title VI through regulations set forth in 31 C.F.R., Part 22 and conducts investigations of civil rights complaints filed against recipients of financial assistance under any of its programs, and conducts pre- and post-award compliance reviews. Treasury can defer action on an application for federal financial assistance, issue a cautionary letter, or deny funding for applicants who are not in compliance with Title VI and other relevant civil rights laws.

More information about Title VI is available through the U.S. Department of the Treasury's Office of Civil Rights and Equal Employment Opportunity. The Office of Civil Rights and Equal Employment Opportunity also has a poster available to download for display in your offices.

The objective of this training manual is to provide applicants to the CDFI Fund with instructions on how to complete and submit the Worksheet in AMIS. If you have any questions regarding the Worksheet and/or require technical assistance, please submit a Service Request via your organization's AMIS account.

## 2 Complete the Title VI Compliance Worksheet in AMIS

The CDFI Fund will utilize the Worksheet to determine whether award applicants to the CDFI Fund are compliant with federal civil rights requirements.

- 1. To complete the Worksheet, log into your organization's AMIS account, click on the **Organizations** tab in the navigation bar and then click on the **Related** tab.
- 2. Locate the Title VI Compliance Worksheets related list and click the **New** button to start the Worksheet.

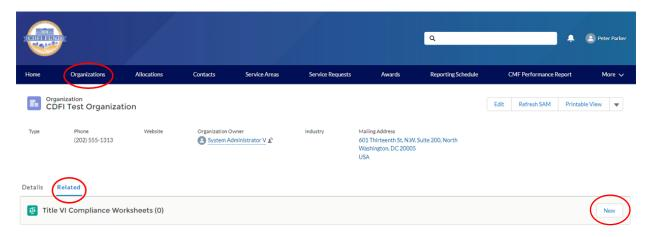


Figure 1: Organization Detail Page

3. The Title VI Compliance Worksheet will open; complete all required information and click Save. Note: For assistance with completing the questions in the Worksheet, please refer to the U.S. Department of the Treasury's regulations implementing Title VI of the Civil Rights Act set forth in 31 C.F.R. Part 22. Applicants should review such regulations carefully before completing this Worksheet.

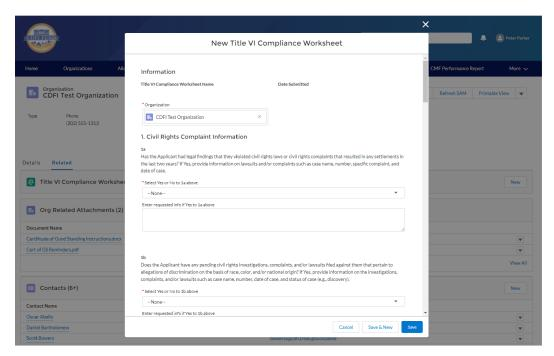


Figure 2: Title VI Compliance Worksheet

4. If there are any issues when attempting to save, the Title VI Compliance Worksheet will display an **error screen** providing details on the issue(s). Please correct any errors and click **Save.** 

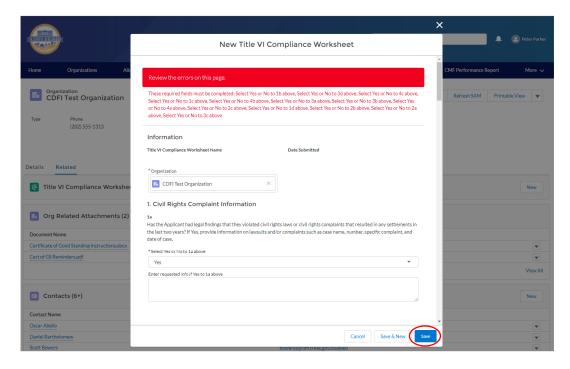


Figure 3: Title VI Compliance Worksheet Detail Error Message, Example 1

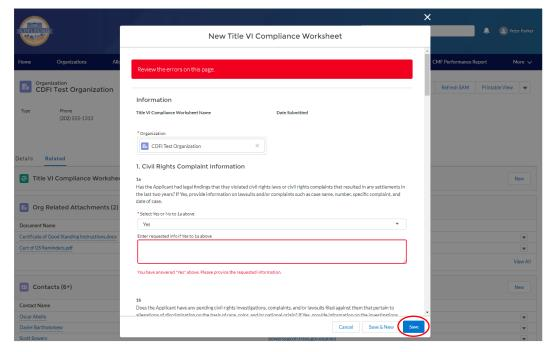


Figure 4: Title VI Compliance Worksheet Detail Error Message, Example 2

- The Worksheet is now successfully submitted as of the date and time listed in the Date Submitted field. Once the Worksheet has been reviewed, the CDFI Fund will contact your organization if any additional information is needed.
- 6. To review the information submitted, click on the **Title VI Compliance Worksheet Name**.

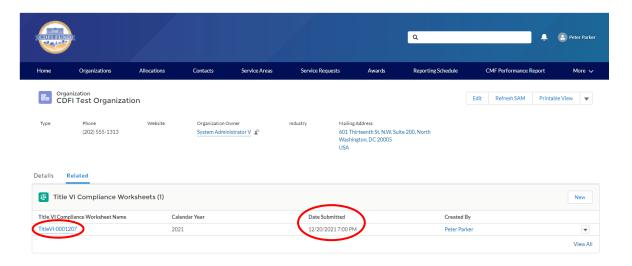


Figure 5: Title VI Compliance Worksheet Submission Detail